Morningstar Conservative (15) Managed Account Portfolio

Performance Update | As of 31/12/2023

Risk Level: Low Inception: 20 December 2013 Investment Horizon: 3 Years Management Fee: 0.50%

Indirect Costs: 0.11%

Investment Strategy

An actively managed diversified portfolio of securities across both defensive asset classes such as cash and fixed interest securities, and growth asset classes such as Australian equities, property and global securities. In general, the portfolio's long-term average exposure will be around 85% defensive assets and around 15% growth assets; however the allocations will be actively managed within the allowable ranges depending on market conditions.

Investment Objective

To achieve a consistent and recurring income by investing in a diversified portfolio of predominantly defensive asset classes, with a small proportion of growth asset classes.

Performance Objective: To deliver outperformance of the asset weighted benchmark and additionally to aim to earn a rate of return that exceeds inflation by at least 0.5% per annum both over rolling 3-year periods.

Trailing Returns

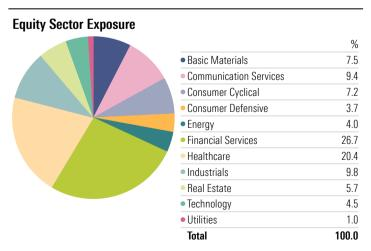
	1mth (%)	3mth (%)	1yr (%)	3yr (% p.a)	5yr (% p.a)	7yr (% p.a)	10yr (% p.a)	Incp (% p.a)
Portfolio*	2.39	3.82	6.68	1.22	2.23	2.13	2.70	2.70
Asset Weighted BM**	2.41	3.99	_	_	_	_	_	_
CPI + 0.50%^	0.44	1.32	5.18	5.82	4.21	3.68	3.21	3.21

Past performance is not a reliable indicator of future performance.

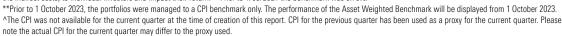






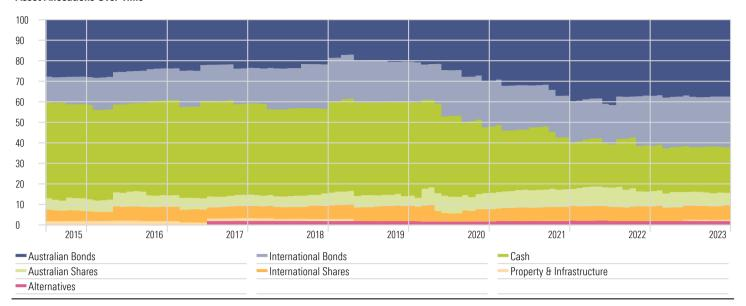


*Investment performance is before tax and the post-fee return is after the standard management fee of 0.50% and indirect costs (both are inclusive of GST). Investment performance is shown from 20/12/2013 and represents modelled performance only and assumes income received is reinvested. An individual investor's performance will differ from the modelled performance depending on factors such as transaction timing, actual management fees, whether income is paid and any divergence from model portfolio weightings. The portfolio may include Funds (including Exchange Traded Funds) which charge management fees and these are an additional cost (captured within the indirect costs) to individual investors and impact their return. **Prior to 1/03/2021 the benchmark was 0.75%.





Asset Allocations Over Time



Portfolio Holdings

Holding	Code	Asset Class	Morningstar Sector	Portfolio Weighting %	
Morningstar International Bonds (Zero Fee Class)	17381	International Bonds	_	21.552	
iShares Core Composite Bond ETF	IAF	Australian Bonds	_	19.171	
iShares Enhanced Cash ETF	ISEC	Cash	_	15.911	
Vanguard Australian Fixed Interest ETF	VAF	Australian Bonds	_	15.666	
Morningstar Global Opportunities Class Z	44388	International Shares	_	3.590	
Cash	_	Cash	_	3.181	
BetaShares High Int Cash	AAA	Cash	_	3.090	
BetaShares Aus Bank Sr Fltng Rt Bd ETF	QPON	Australian Bonds	_	2.476	
Vanguard Intl Credit Secs (Hdg) ETF	VCF	International Bonds	_	2.094	
Mstar Multi Asset Real Return (Zero Fee Class)	11736	Alternatives	_	1.975	
Morningstar Int Shares (Zero Fee Class)	11743	International Shares	_	1.451	
iShares Global High Yield Bond AUDH ETF	IHHY	International Bonds	_	1.075	
ANZ Group Holdings Ltd	ANZ	Australian Shares	Financial Services	1.018	
iShares Core MSCI WId Ex Aus ESG ETF	IWLD	International Shares	_	1.011	
BetaShares FTSE 100 ETF	F100	International Shares	_	0.960	
CSL Ltd	CSL	Australian Shares	Healthcare	0.943	
Westpac Banking Corp	WBC	Australian Shares	Financial Services	0.922	
ResMed Inc CDR	RMD	Australian Shares	Healthcare	0.744	
Dexus	DXS	Property & Infrastructure	Real Estate	0.670	
iShares Core S&P/ASX 200 ETF	IOZ	Australian Shares	_	0.650	
Ramsay Health Care Ltd	RHC	Australian Shares	Healthcare	0.641	
Brambles Ltd	BXB	Australian Shares	Industrials	0.637	
Newmont Corp Chess Depository Interest	NEM	Australian Shares	Basic Materials	0.572	

Asset Class	Asset Class Benchmark	Allocation
Australian Shares	S&P/ASX 300 Accumulation Index	100%
International Shares	MSCI All Country World ex Australia Index with net dividends re-invested (Unhedged)	55%
	MSCI All Country World ex Australia Index with net dividends re-invested (A\$ Hedged)	45%
Property Securities and Infrastructure	S&P Global Infrastructure net return Index (A\$ Hedged)	50%
	FTSE EPRA/NAREIT Developed Rental Index (A\$ Hedged)	50%
Alternative Investments	Bloomberg AusBond Bank Bill Index	100%
Australian Bonds	Bloomberg Ausbond Composite Index	87.5%
	Bloomberg AusBond Inflation Government Index	12.5%
International Bonds (Hedged)	Bloomberg Barclays Global Aggregate A\$ Hedged Index	87.5%
	Bloomberg Barclays World Government Inflation Linked Bonds 1-15 Years Index (A\$ Hedged)	12.5%
Cash	Bloomberg AusBond Bank Bill Index	100%
	Australian Shares International Shares Property Securities and Infrastructure Alternative Investments Australian Bonds International Bonds (Hedged)	Australian Shares International Shares International Shares MSCI All Country World ex Australia Index with net dividends re-invested (Unhedged) MSCI All Country World ex Australia Index with net dividends re-invested (A\$ Hedged) WSCI All Country World ex Australia Index with net dividends re-invested (A\$ Hedged) S&P Global Infrastructure net return Index (A\$ Hedged) FTSE EPRA/NAREIT Developed Rental Index (A\$ Hedged) Alternative Investments Bloomberg AusBond Bank Bill Index Bloomberg Ausbond Composite Index Bloomberg AusBond Inflation Government Index International Bonds (Hedged) Bloomberg Barclays Global Aggregate A\$ Hedged Index Bloomberg Barclays World Government Inflation Linked Bonds 1-15 Years Index (A\$ Hedged)



Morningstar's Investment Principles



We put investors first. We believe the firms that put investors first win in the long term because their investors win. Since 1984, Morningstar, Inc. has been helping investors reach their financial goals. Our fiduciary duty to our principals is paramount.

We're independent-minded. To deliver results, we think it's necessary to invest with conviction, even when it means standing apart from the crowd. Our research shows that making decisions based on fundamental analysis, rather than short-term factors and sentiment, delivers better long-term investment results.

We invest for the long term. Taking a patient, long-term view helps people ride out the market's ups and downs and take advantage of opportunities when they arise. Investing with a multi decade horizon aligns with investors focus on increasing their purchasing power over their lifetimes. The long term is the only period where fundamental, valuation driven investing works.

We're valuation-driven investors. Anchoring decisions to an investment's fair value—or what it's really worth—can lead to greater potential for returns. Valuation-driven investing through a long-term focus on the difference between price and intrinsic value enables investors to get more than they're paying for.

We take a fundamental approach. Powerful research is behind each decision we hold, and we understand what drives each investment we analyse. Fundamental investing incorporates a focus on the future earnings of an investment and not its prospective price change.

We strive to minimise costs. Controlling costs helps investors build wealth by keeping more of what they earn. Investment returns are uncertain, but costs are not. Lower costs allow investors to keep more of their returns.

We build portfolios holistically. To help manage risk and deliver better returns, truly diversified portfolios combine investments with different underlying drivers. Portfolios should be more than the sum of their parts. True diversification can have a powerful impact on a portfolio's risk-adjusted returns — but simply holding more investments isn't the same as true diversification.

This document is issued by Morningstar Investment Management Australia Limited (ABN 54 071 808 501, AFS Licence No. 228986) ('Morningstar'). © Copyright of this document is owned by Morningstar and any related bodies corporate that are involved in the document's creation. As such the document, or any part of it, should not be copied, reproduced, scanned or embodied in any other document or distributed to another party without the prior written consent of Morningstar. The information provided is for general use only. In compiling this document, Morningstar has relied on information and data supplied by third parties including information providers (such as Standard and Poor's, MSCI, Barclays, FTSE). Whilst all reasonable care has been taken to ensure the accuracy of information provided, neither Morningstar nor its third parties accept responsibility for any inaccuracy or for investment decisions or any other actions taken by any person on the basis or context of the information included. Past performance is not a reliable indicator of future performance. Morningstar does not guarantee the performance of any investment or the return of capital. Morningstar warns that (a) Morningstar has not considered any individual person's objectives, financial situation or particular needs, and (b) individuals should seek advice and consider whether the advice is appropriate in light of their goals, objectives and current situation. Refer to our Financial Services Guide (FSG) for more information at https://morningstarinvestments.com.au/fsg. Before making any decision about whether to invest in a financial product, individuals should obtain and consider the disclosure document and the Target Market Determination (TMD).